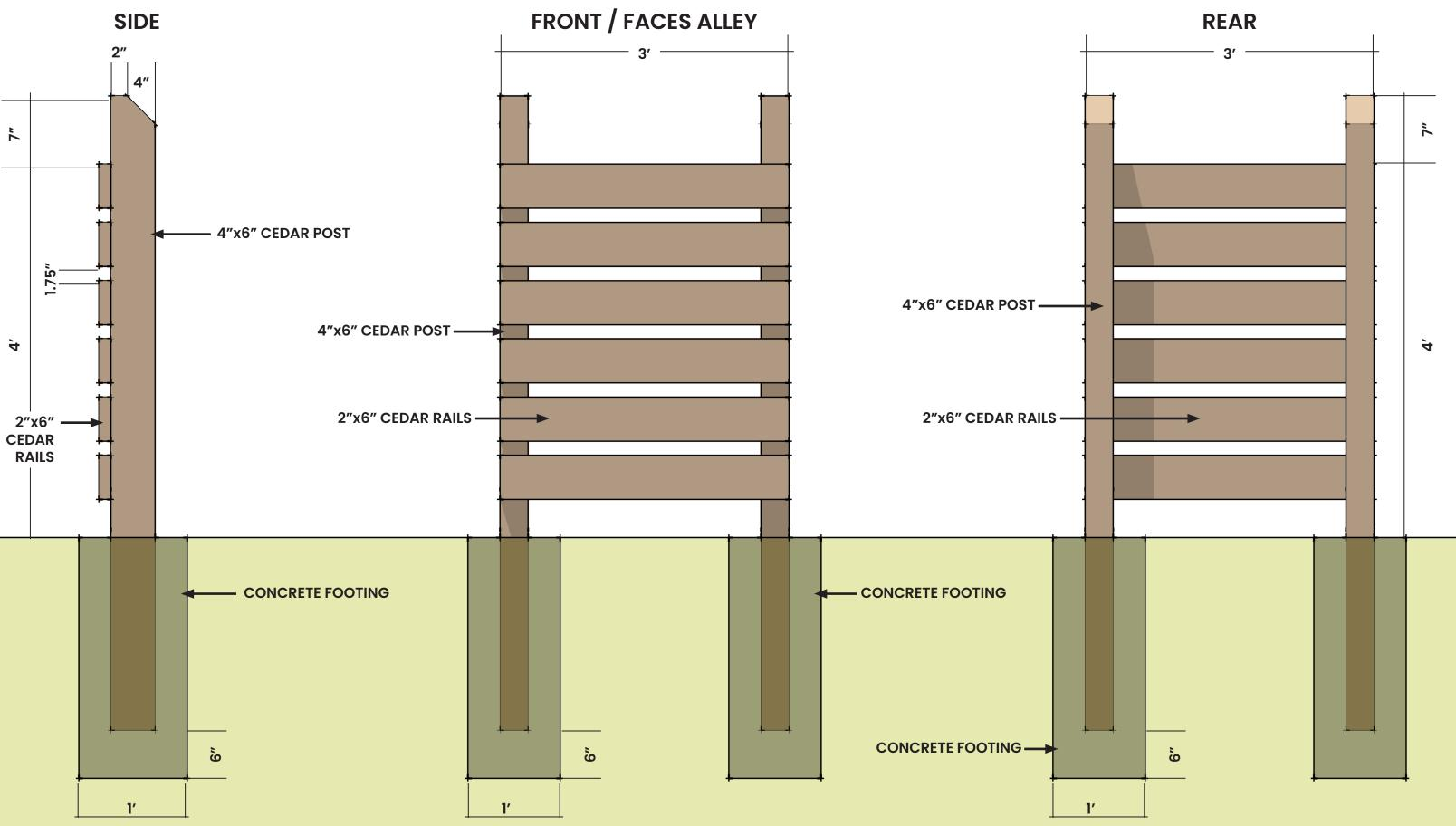
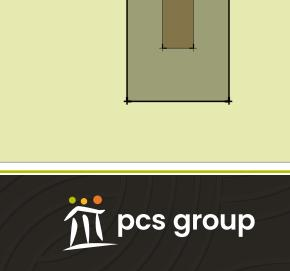
## **EXHIBIT C**

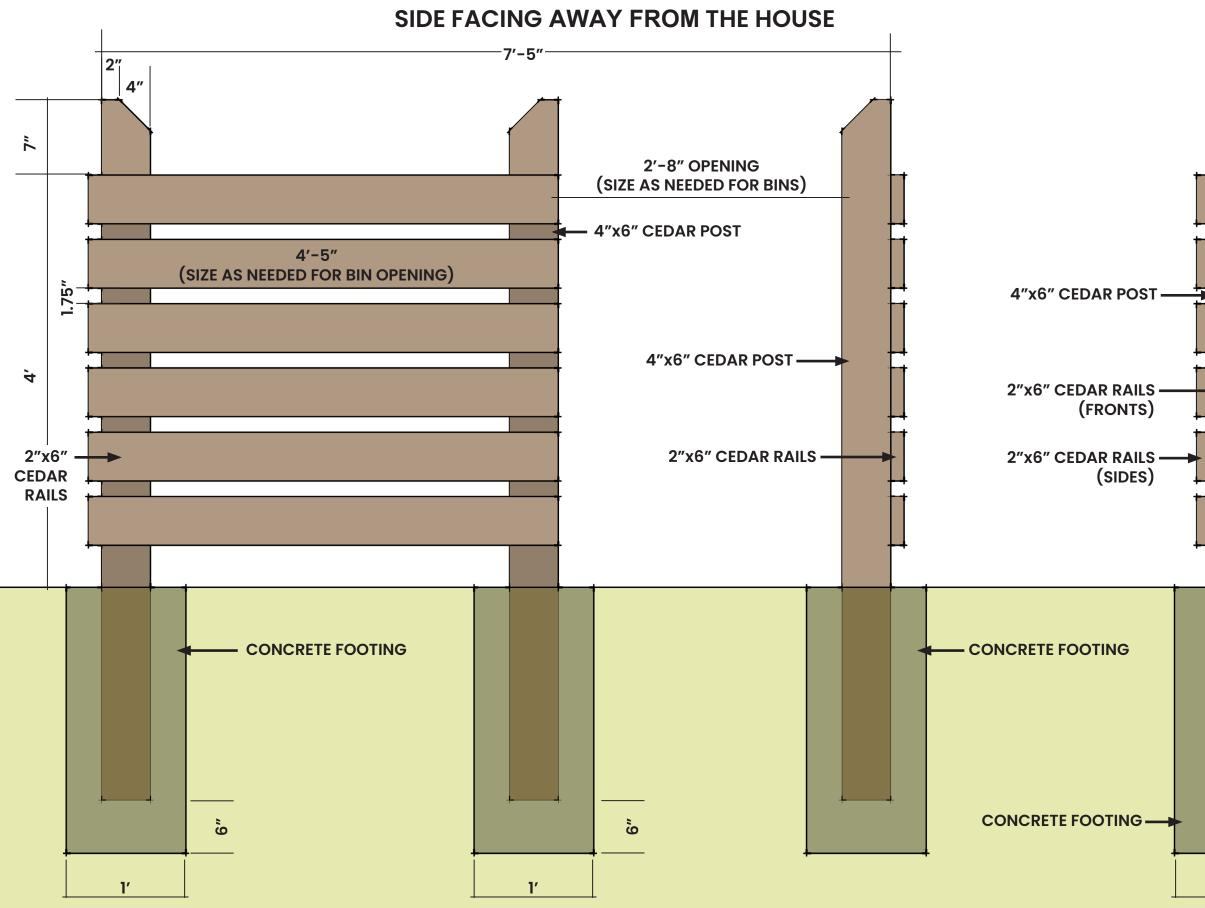
## TRASH BIN SCREEN GUIDELINES AND REQUIREMENTS

- 1. Trash bin screens shall be installed in a manner such that receptacles are screened from the view of other portions of the community.
- 2. All trash bin screens shall be stained with BEHR transparent waterproofing wood finish part #401 cedar naturaltone or approved equal.
- 3. Trash bin screens on Duplex units shall be installed behind roof gutter downspouts and have a maximum setback of 2 feet from the front of the garage.
- 4. Only one trash bin screen shall be installed in the space between two Cityscape units.
- 5. Trash bin screens shall be installed so as not to obstruct access to the gas or manually-read electric meters by the utility companies.
- 6. Trash bin screens shall not be installed in landscaped areas.



HASKINS - BIN SCREENING ARVADA, COLORADO SCREENING CONCEPT, 10/14/2024





FRONT / FACES ALLEY 1. 4 .9 1′

m pcs group



HASKINS – BIN SCREENING ARVADA, COLORADO SCREENING CONCEPT, 10/14/2024





HASKINS - BIN SCREENING ARVADA, COLORADO SCREENING CONCEPT, 10/14/2024





NOT CONFLICT WITH EXISTING UTILITIES -**DUPLEX VERSION** 

HASKINS - BIN SCREENING ARVADA, COLORADO SCREENING CONCEPT, 12/15/2024

